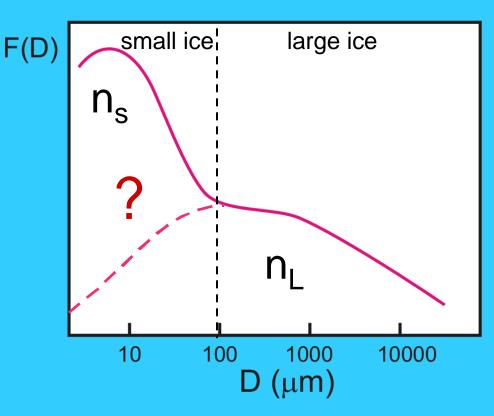
Discussion on small ice particle measurements

Observations suggest that small ice particles are common in ice clouds

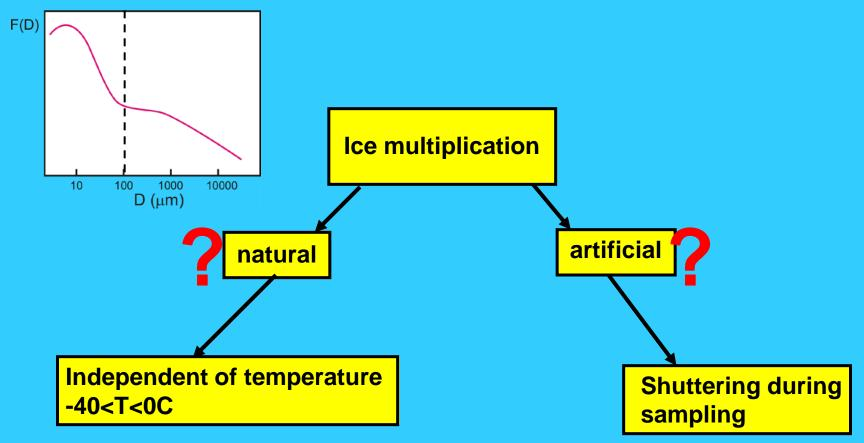


$$n_s/n_l \sim 10^2 - 10^3$$

Controversial facts:

- 1. Observation of small ice particles in sublimating zones (RHi<100%)
- 2. Observation of small ice particles in supersaturated clouds (RHi>100%)

Existence of a source of small ice particles



i) measurement methods and challenges.

ii) hypotheses for the production and maintenance of small ice particles.

i) measurement methods and challenges

1. Problems of the existing techniques for ice measurements

a) sizing and depth-of-field in imaging probes

b) coherent vs non-coherent light

c) imaging versus scattering

d) re-shape and redesign inlets

Formation of images for coherent illumination (Fresnel diffraction)

Ð

۰

0

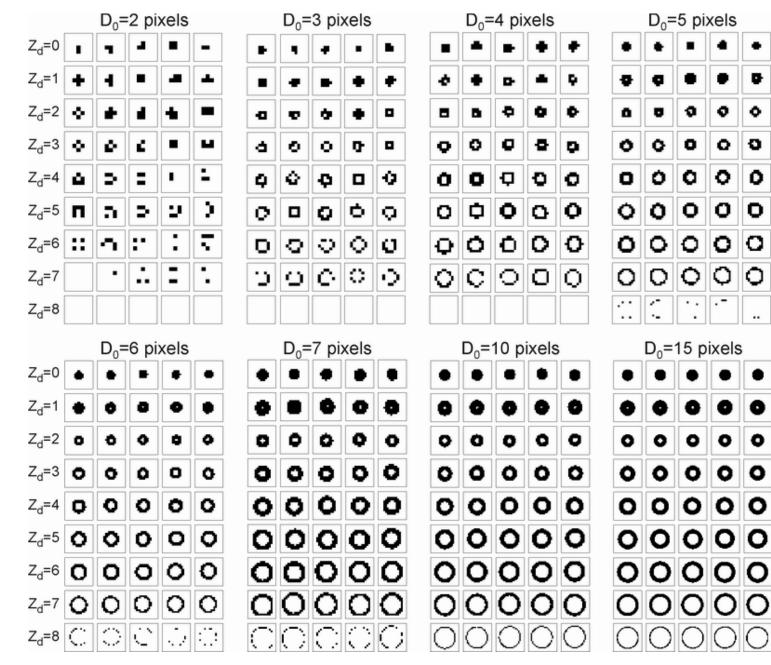
0

0

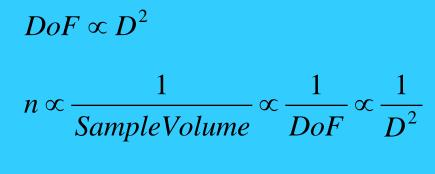
О

••

0



Depth-of-Field in imaging probes




$$\Delta n \propto \frac{\Delta D}{D^3}$$

OAP-2DC

| D | 25µm | 50µm | 75µm | 100µm | 125µm | 150µm | 175µm | 200µm |
|---------|------|------|------|-------|-------|-------|-------|-------|
| DoF(mm) | 1.5 | 6.0 | 13.5 | 24 | 38 | 54 | 74 | 96 |

i) measurement methods and challenges

- 1. Problems of the existing techniques for ice measurements
 - a) sizing and depth-of-field in imaging probes
 - b) coherent vs non-coherent light
 - c) imaging versus scattering
 - d) re-shape and redesign inlets



Cox Wind Tunnel

<u>NASA High Speed</u> <u>Video</u>

FSSP inlet D ~ 5cm TAS ~ 70m/s

Solutions for existing imaging probes:

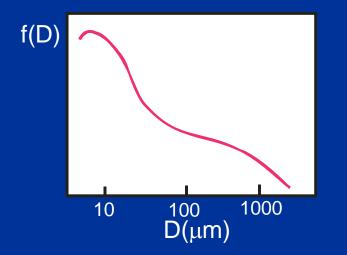
- 1. Improve size retrieval algorithms (e.g. use several grey levels)
- 2. Laboratory calibrations (e.g. spinning disc technique)
- 3. Wind tunnel calibrations
- 4. Redesign of probe inlets seems to be the only solution for the shattering problem.

i) measurement methods and challenges

2. new in-situ techniques ("non-intrusive")

3. slow moving platforms

ii) <u>hypotheses for the production and</u> <u>maintenance of small ice particles</u>




How to explain the universality of the ice particle size distributions in both supersaturated and undersaturated environments?

3-Feb-2000


2mm

21:00:51.86 43 particles






21:00:27.212 50 particles




20:58:53.692

2 55 particles



20:59:30.943 36 particles



20:59:11.709 16 particles



20:58:54.903 19 particles

Vidaurre and Hallett, 2006

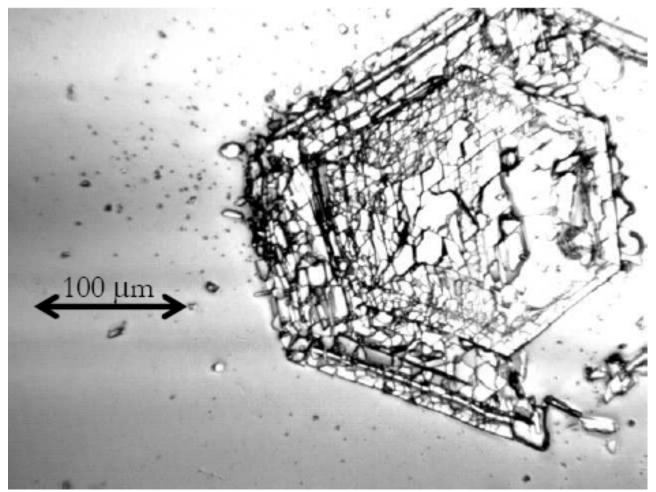


Figure 1: $300 \times 400 \mu m$ still images showing broken ice crystals collected in formvar solution by continuous replicator from continental clouds in Oklahoma in the size range from 5 μm to 320 μm , showing multiple fractures. Note ice fractures are parallel to crystal axis in many areas and the fracture density is not homogeneous

SPEC HVPS (200 x 400 μm pixel resolution)



18-Feb-2003; 09:33:14

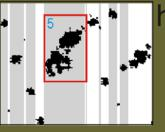
18-Feb-2003; 09:34:28




18-Feb-2003; 09:33:50 e

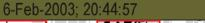
13 **7**


6-Feb-2003; 20:45:36






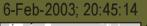






6-Feb-2003; 20:44:08








After bouncing at 100m/s ice particles may travel a few centimeters across the air streamlines.

Ice particles shattered at ~100m/s may form a cascade of fragments with sizes down to $10-20\mu m$ or even smaller.

The number of fragments resulting from a shattering event depends on the kinetic energy of the ice particle (TAS and mass), its habit, and it may reach few thousands per particle.

After shattering, ice particles form clusters of debris elongated in the flight direction. The dimension of the cluster depends on the particle size and may reach 4-5cm along the flight direction.



Korolev and Isaac (2005)

Vidaurre and Hallett, 2006

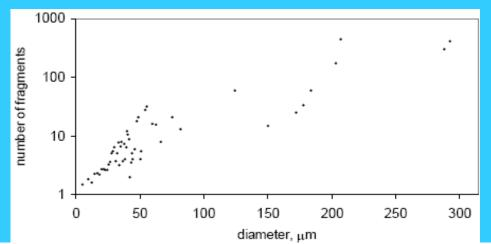




Figure 3: Average number of fragments vs. size for ice particles a) collected in formvar solution by continuous replicator from continental clouds in Oklahoma in the size range from 5 µm to 320 µm; with an average speed of 130 m/s flying on the UND Citation aircraft, and b) video-recorded following impact on the



Cox Wind Tunnel

OAP-2DC arm D ~ 2.5cm TAS ~ 70m/s



Solutions for existing imaging probes:

Particle sizing and sample volume:


- 1. Improve size retrieval algorithms (e.g. several grey levels)
- 2. Laboratory calibrations (e.g. spinning disc technique)
- 3. Wind tunnel calibrations

Source of light:

Coherent vs non-coherent

Shattering:

- 1. Existing algorithms have principal limitations in identifying shattering events.
- 2. Redesign of probes' inlets seems to be the only solution for the shattering problem.





16:21:03.707 4 particles

16:20:36.691 7 particles


16:31:39.722 8 particles

3-Feb-2000







20:59:30.943 10 particles



20:38:26.379 9 particles



20:39:05.879 16 particles



Something is wrong